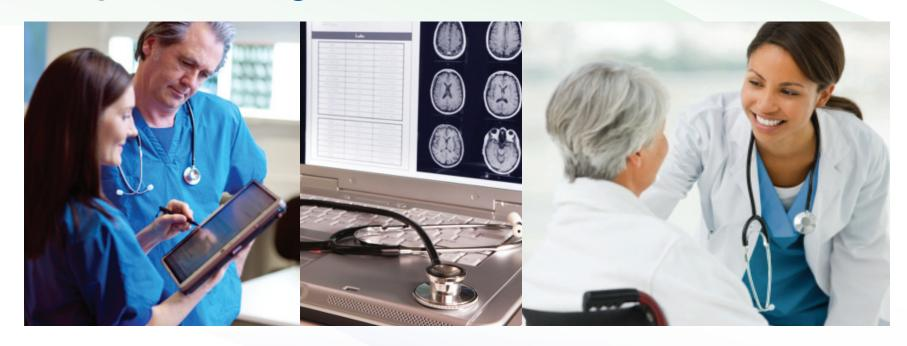


#### **EHR Incentive Programs**

A program administered by the Centers for Medicare & Medicaid Services (CMS)

# An Introduction to the **Medicare EHR Incentive Program** for Eligible Professionals





# **Table of Contents**

How to Use this Guide	1
1. Program Basics	4
What is the EHR Incentive Program?	4
What requirements do you have to meet?	6
Program options	9
2. How To Participate	17
Eligibility	17
Registration	21
3. Meaningful Use	24
What do you have to do for meaningful use?	24
How will certified EHR help you?	25
Core Objectives	32
Menu Objectives	49
Clinical Quality Measures	63
4. Attestation: How you report to CMS	72
What is attestation?	72
Steps to Follow	73
After you attest	77
5. Resources Library	78
Glossary	81

#### **How to Use This Guide**

This guide is intended to provide eligible professionals with a simple overview of the Medicare EHR Incentive Program. Each step of the program is explained in this guide to help health care professionals understand the basics of the program and determine how to successfully participate. Hyperlinks to the CMS website are included throughout the guide to direct you to more information and resources.

#### **Table of Contents**

The table of contents is interactive. Simply click on a chapter to read that section, and then click on the chapter title to return to the table of contents.

#### **How to Use This Guide**

#### **Items**

This guide includes special icons to better help you understand the program and find resources. While reading the guide, please note the following:

The "i" icon inside of a computer screen is intended to alert the reader that there are additional resources on the specific topic being discussed.



The "checklist" icon alerts the reader to the stage of the program that is discussed in that section.



Please also keep in mind that screen shots of user guides and videos can be clicked so the reader can easily locate those resources and review them.

#### **How to Use This Guide**

#### Resources

The resources section located at the end of the guide contains all of the tools CMS has created to help eligible professionals learn more about the EHR Incentive Programs. Next to each resource there is a description to help the reader determine if it will be useful to their needs. The resources are grouped in the following categories:

- An EHR Incentive Program Overview
- Other CMS Programs
- Certified EHR Technology
- Eligibility

Please note: This guide was prepared as a service to the health care industry and is not intended to grant rights or impose obligations. The information provided is only intended to be a general summary. It is not intended to take the place of either the written law or regulations. We encourage readers to review the specific statutes, regulations, and other interpretive materials for a full and accurate statement of their contents.

#### **CHAPTER 1: PROGRAM BASICS**

# What is the EHR Incentive Program?

The EHR Incentive Program provides incentive payments for certain healthcare providers to use EHR technology in ways that can positively impact patient care.

What is an EHR? An electronic health record (EHR)—sometimes called an electronic medical record (EMR)—allows healthcare providers to record patient information electronically instead of using paper records. However, EHRs are often capable of doing much more than just recording information. The EHR Incentive Program asks providers to use the capabilities of their EHRs to achieve benchmarks that can lead to improved patient care.

It's important to know that the EHR Incentive Program is NOT a reimbursement program for purchasing or replacing an EHR. Providers have to meet specific requirements in order to receive incentive payments.

#### **Other CMS Progams**

CMS has a number of quality improvement and incentive programs, but the EHR Incentive Program is a separate incentive program with different requirements. The EHR you use and the information you submit for other programs may not meet the requirements of the EHR Incentive Program.

#### **CMS QUALITY IMPROVEMENT PROGRAMS**

• Medicare EHR Incentive Program



- Physician Quality Reporting System (PQRS)
- Medicare Improvements for Patients and Providers Act (MIPPA) e-Prescribing **Incentive Program**

### What requirements do you have to meet?

To receive an EHR incentive payment, providers have to show that they are

#### "meaningfully using"

their EHRs by meeting thresholds for a number of objectives.

CMS has established the objectives for

#### "meaningful use"

that everyone must meet to receive an incentive payment.

# What is Meaningful Use?

In other words, it's not enough just to own a certified EHR. Providers have to show CMS that they are using their EHRs in ways that can positively affect the care of their patients.

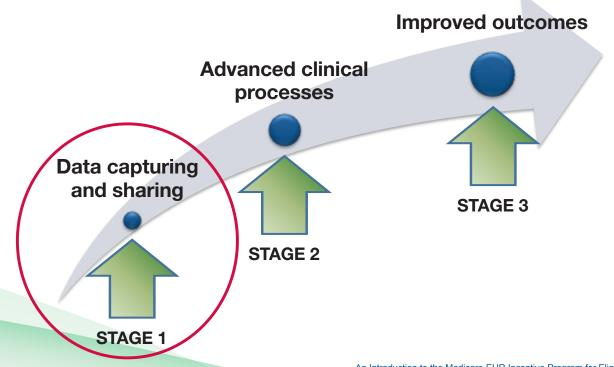
To do this, providers must meet all of the objectives established by CMS for this program. Then they will be able to demonstrate **MEANINGFUL USE** of their EHRs and receive an incentive payment.

### How does the program work?

The EHR Incentive Program consists of 3 stages.

Each stage will have its own set of requirements to meet in order to demonstrate meaningful use.

We are currently in **Stage 1**. The requirements in **Stage 1** are focused on providers capturing patient data and sharing that data either with the patient or with other healthcare professionals.



An Introduction to the Medicare EHR Incentive Program for Eligible Professionals 8

#### **PROGRAM OPTIONS**

### What kind of an EHR do you need?

In order to capture and share patient data efficiently, providers need an EHR that stores data in a structured format.

Structured data allows patient information to be easily retrieved and transferred, and it allows the provider to use the EHR in ways that can aid patient care.



CMS and the Office of the National Coordinator for Health Information Technology (ONC) have established standards and other criteria for structured data that EHRs must use in order to qualify for this incentive program.

To get an incentive payment, you must use an EHR that is certified specifically for the EHR Incentive Programs. EHRs certified or qualified for other Medicare incentive programs may not be certified for this program. Also, if you already own an EHR, it may not be certified for use in the EHR Incentive Programs.

#### More about certified EHR



### For more information

#### **Certified EHR**

For more information about **certified EHR technology**, visit the CMS website,

http://www.cms.gov/EHRIncentivePrograms/25 Certification.asp#TopOfPage. You can

find a complete list of certified EHR technology at the **Certified Health IT Product** 

List (CHPL) website, http://healthit.hhs.gov/CHPL.

### **Choosing a Program: Medicare or Medicaid?**

The EHR Incentive Programs are available for Medicare and Medicaid eligible professionals.

**Medicare EHR Incentive Program** 

**Medicaid EHR Incentive Program** 

Although the two programs are similar in many ways, there are also some differences between them.

Providers must select either Medicare or Medicaid. They can only participate in one of the programs.

# **Choosing a Program: Medicare or Medicaid?**

Medicare EHR Incentive Program	Medicaid EHR Incentive Program
Run by CMS	Every state runs its own program
Maximum incentive amount is \$44,000 (across 5 years of program participation)	Maximum incentive amount is \$63,750 (across 6 years of program participation)
Payment reductions begin in 2015 for providers who are eligible but choose not to participate	No Medicaid payment reductions if you choose not to participate
In the first year and all remaining years, providers have objectives they must achieve to get incentive payments.	In the first year, providers can receive an incentive payment for adopting, implementing, or upgrading a certified EHR.
	In all remaining years, providers have objectives to achieve, just like Medicare.

#### For more information



### For more information

#### **Medicare EHR Incentive Program**

This is a guide to the Medicare EHR Incentive Program. To learn more about differences between the Medicare and Medicaid EHR Incentive Programs, visit the program basics section of our website, <a href="http://www.cms.gov/EHRIncentivePrograms/35">http://www.cms.gov/EHRIncentivePrograms/35</a> basics.asp#TopofPage.

### How much will you get paid?

The amount of your incentive payment depends on when you begin participating in the program. The incentive payment is 75% of your Medicare allowed charges up to a maximum annual cap. The table below shows the maximum incentive amounts broken down by the year you start participating in the program.

Calendar Year (CY) for which EP Receives an Incentive Payment						
	CY 2011	CY 2012	CY 2013	CY 2014	CY 2015 and later	
CY 2011	\$18,000					
CY 2012	\$12,000	\$18,000				
CY 2013	\$8,000	\$12,000	\$15,000			
CY 2014	\$4,000	\$8,000	\$12,000	\$12,000		
CY 2015	\$2,000	\$4,000	\$8,000	\$8,000	\$0	
CY 2016		\$2,000	\$4,000	\$4,000	\$0	
TOTAL	\$44,000	\$44,000	\$39,000	\$24,000	\$0	

### How much will you get paid?

The total maximum incentive amount that you can be paid under the Medicare EHR Incentive Program is \$44,000 over five consecutive years of program participation. As you can see, you receive the maximum incentive by starting in 2011 or 2012. If you don't start by 2014, you are not eligible to receive any incentive payment under the Medicare EHR Incentive Program.

### Are there penalties?

Medicare eligible professionals who do not meet the requirements for meaningful use by 2015 and in each subsequent year are subject to payment adjustments to their Medicare reimbursements that start at 1% per year, up to a maximum 5% annual adjustment.

# **CHAPTER 2: HOW TO PARTICIPATE**

# **Eligibility**

#### How do you get started?

Before you do anything, make sure you are eligible for the program.



The following are considered "eligible professionals" who can participate in the Medicare EHR Incentive Program:

- Doctors of medicine or osteopathy
- Doctors of dental surgery or dental medicine
- **Doctors of podiatry**
- **Doctors of optometry**
- Chiropractors

# **Eligibility**

#### Are you eligible?

CMS has developed a web tool that can help you determine whether or not you are eligible to participate in the EHR Incentive Programs. Click on the image at right to try out the tool on our website, <a href="https://www.cms.gov/">https://www.cms.gov/</a> EHRIncentivePrograms/15 Eligibility.asp#TopOfPage.



# **Eligibility**

#### Can practices participate?

#### NO

Incentive payments for the Medicare EHR Incentive Program are made to individual providers, not to practices or medical groups. Although a provider can designate a practice to receive the incentive funds on their behalf, it is up to the provider to make this decision—the practice or medical group cannot claim the money or make the decision for the provider, even if the EHR belongs to the practice.

# **Eligibility**

#### Are you hospital-based?

Eligible professionals who are hospital-based cannot participate in the EHR Incentive Programs.

A provider is considered **hospital-based** if he or she provides more than 90% of their covered professional services in either an inpatient (Place of Service 21) or emergency department (Place of Service 23) of a hospital.

CMS makes the determination if you are hospital-based. You will find out your status when you register for the program.

### Registration

#### How do you register?

If you fall into one of the eligible professional categories and you have decided to participate in the Medicare EHR Incentive Program, the next step is to get registered for the program.



You can register online at:

https:// ehrincentives.cms.gov

Registering does not mean that you have to participate. You can cancel your registration at any time.

By registering, you can see if you are hospitalbased or if there are other issues that could interfere with or delay your participation.

# Registration

#### How do you register?

Click the image on the right to download a Registration User Guide that will give you stepby-step directions on how to register online, https://www.cms.gov/EHRIncentivePrograms/ Downloads/EHRMedicareEP\_RegistrationUserGuide. pdf.

The Registration User Guide also contains instructions for how a provider can let a 3rd party, such as an office manager, register on his or her behalf.



### Registration

#### How do you register?

Click on the image on the right to watch a video tutorial that will walk you through CMS's registration system,

http://youtu.be/sKngNjd8luc.



#### **CHAPTER 3: MEANINGFUL USE**

# What do you have to do for **Meaningful Use?**

To show CMS that they have meaningfully used their certified EHR, providers must meet all of the Stage 1 requirements that CMS has established.

For the first year they participate, eligible professionals have to meet the requirements for and report data on a continuous 90-day period during the calendar year (any 90 days from January 1st to December 31st).

For the remaining years they participate, eligible professionals have to meet the requirements for the entire calendar year.

Both of these are called the **reporting periods**.



### How will certified EHR help you?

You probably think there is a lot of information you're going to have to keep track of in order to get an incentive payment, but that's where your certified EHR will help you meet the requirements for meaningful use.

- All certified EHR technology adheres to the standards and criteria of the EHR Incentive Program—which means it is certified to include functionality that will help you accomplish the core and menu objectives you must meet.
- Certified EHR technology includes the ability to calculate the numerators and denominators for all of the objectives based on the patient information you enter as part of your everyday workflow.

CMS has established *objectives* that all providers must meet in order to show that they are using their EHRs in ways that can positively affect the care of their patients—in other words, so that providers can demonstrate **meaningful use**.

Some of the *objectives* have a minimum percentage that providers have to meet. Other *objectives* specify an action that must be taken or a functionality of the EHR that must be enabled for the duration of the reporting period.

Objectives and Measures			
Objectives	Measures		
What every eligible professional is	The minimum requirement to achieve		
required to achieve in order to be able	each objective. Every objective has an		
to show that they are <b>meaningfully</b>	associated measure, which the eligible		
using their EHR.	professional must meet or surpass.		

There are **EXCLUSIONS** that exempt you from having to meet specific objectives. If you meet the qualifications for an exclusion, then you will not have to report on that objective and can still receive a full EHR incentive payment.

These exclusions may be applicable to certain specialists who do not perform the actions specified in the objective as a normal scope of practice. Check the exclusion for each objective to see if you can qualify for it.

- As you will see, there is a lot of flexibility about what providers have to report.
- But you have to meet the thresholds for ALL of the objectives (or qualify for an exclusion to objectives) in order to be able to show meaningful use.
- If you fail to meet even one of the measures, you will not receive a payment. There are no partial incentive payments.

Eligible Professionals have to meet the measures for the following in order to receive a payment:

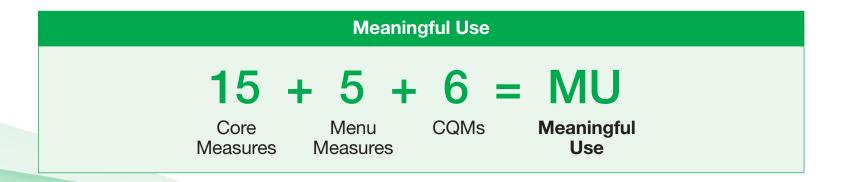
**15 CORE OBJECTIVES**—These are objectives that everyone who participates in the program must meet. Some of the core objectives have exclusions that could exempt you from having to meet them, but many of them do not. You have to report on all 15 core objectives and meet the thresholds established by those objectives.

10 MENU OBJECTIVES—You only have to report on 5 out of the 10 available menu objectives. You can choose objectives that make sense for your workflow or practice. Again, some of these objectives have exclusions that could exempt you from having to meet them.

In addition to meeting the thresholds for the 15 core and 5 menu objectives, all eligible professionals have to report on Clinical Quality Measures.

We'll review the **Clinical Quality Measures** later, but for now you should know that Clinical Quality Measures are different from core and menu objectives.

There are no thresholds to meet for **Clinical Quality Measures**—you simply report the data exactly as it is calculated by your certified EHR.



### Meaningful Use: 15 Core Objectives

Below are the 15 core objectives that every eligible professional must meet in order to receive an EHR Incentive Payment.

- 1. Computerized provider order entry (CPOE)
- 2. Drug-drug and drug-allergy checks
- 3. Maintain an up-to-date problem list of current and active diagnoses
- **4.** E-Prescribing (eRx)
- 5. Maintain active medication list
- 6. Maintain active medication allergy list
- 7. Record demographics
- 8. Record and chart changes in vital signs
- 9. Record smoking status for patients 13 years or older
- 10. Report ambulatory clinical quality measures to CMS/States
- 11. Implement clinical decision support
- **12.** Provide patients with an electronic copy of their health information, upon request
- **13.** Provide clinical summaries for patients for each office visit
- 14. Capability to exchange key clinical information
- 15. Protect electronic health information

#### Meaningful Use: 15 Core Objectives

Over the next 15 pages, we'll take a quick look at each of these core objectives so that you can see at a glance:

- What the objective requires
- What you have to do to meet the required threshold
- What exclusions exist for the objective

Keep in mind that this is only a quick guide. There are many details about meeting these objectives that cannot be addressed here. Once you have a grasp of the program basics, we encourage you to explore our **Meaningful Use Specification Sheets** (https://www. cms.gov/EHRIncentivePrograms/Downloads/EP-MU-TOC.pdf), which give in-depth information on each of the objectives, including how to calculate numerators and denominators, definitions of important terms, and additional information about achieving the objectives.

#### **CORE OBJECTIVES**

# Computerized provider order entry (CPOE)

#### What the Measure Requires

More than 30% of all unique patients with at least one medication in their medication list seen by the EP have at least one medication order entered using CPOE.

#### **What That Means** for You

For at least 30% of your patients that have a medication listed in the EHR, you or a licensed staff person will have to use the EHR's CPOF module to enter medication orders.

#### Are You Excluded from Having to Do This?

You can be excluded from meeting this objective if you write fewer than 100 prescriptions during the reporting period.

# Drug-drug and drug-allergy checks

### What the Measure Requires

EP has enabled this functionality for the entire EHR reporting period.

#### **What That Means** for You

Certified EHR comes with the ability to automatically check for potentially adverse drug-drug or drug-allergy interactions. You have to turn this functionality on and keep it on.

#### Are You Excluded from Having to Do This?

# Maintain an up-to-date problem list of current and active diagnoses

### What the Measure Requires

More than 80% of all unique patients seen by the FP have at least one entry or an indication that no problems are known for the patient recorded as structured data.

#### **What That Means** for You

More than 80% of your patients have to have an entry in the EHR about current diagnoses—either actual problems or just an indication that there are no problems right now.

### Are You Excluded from Having to Do This?

# E-Prescribing (eRx)

### What the Measure Requires

More than 40% of all permissible prescriptions written by the EP are transmitted electronically using certified EHR technology.

#### **What That Means** for You

More than 40% of the prescriptions you write have to be sent electronically—not by phone and not by fax using your certified EHR.

#### Are You Excluded from Having to Do This?

You can be excluded from meeting this objective if you write fewer than 100 prescriptions during the reporting period.

# Maintain active medication list

#### What the Measure Requires

More than 80% of all unique patients seen by the EP have at least one entry (or an indication that the patient is not currently prescribed any medication) recorded as structured data.

#### **What That Means** for You

More than 80% of your patients have to have an entry in the EHR about medications—either medications they are currently taking or just an indication that they aren't taking any medications right now.

### Are You Excluded from Having to Do This?

# Maintain active medication allergy list

### What the Measure Requires

More than 80% of all unique patients seen by the EP have at least one entry (or an indication that the patient has no known medication allergies) recorded as structured data.

#### **What That Means** for You

More than 80% of your patients have to have an entry in the EHR about medication allergies either medication allergies they have or just a note that they don't have any medication allergies.

### Are You Excluded from Having to Do This?

# **Record demographics**

### What the Measure Requires

More than 50% of all unique patients seen by the EP have demographics recorded as structured data.

#### **What That Means** for You

For more than half of your patients you have to record the following in the EHR:

- Preferred language
- Gender
- Race
- Ethnicity
- Date of Birth

### Are You Excluded from Having to Do This?

# Record and chart changes in vital signs

#### What the Measure Requires

For more than 50% of all unique patients age 2 and over seen by the EP, height, weight and blood pressure are recorded as structured data.

#### **What That Means** for You

For more than half of your patients, you have to record the following in the EHR:

- Height
- Weight
- Blood pressure

A certified FHR will chart changes in those vital signs for you.

#### Are You Excluded from Having to Do This?

You can be excluded from this objective for either of these reasons:

- You don't see any patients 2 years or older
- You don't believe any of these vital signs are relevant to your scope of practice.

# Record smoking status for patients 13 years or older

#### What the Measure Requires

More than 50% of all unique patients 13 years old or older seen by the EP have smoking status recorded as structured data.

#### **What That Means** for You

Smoking status is recorded in the EHR for over half of your patients that are over the age of 13.

#### Are You Excluded from Having to Do This?

You can be excluded from meeting this objective if you don't see any patients who are 13 years or older.

# Report ambulatory clinical quality measures to CMS

### What the Measure Requires

Successfully report to CMS ambulatory clinical quality measures selected by CMS in the manner specified by CMS.

#### **What That Means** for You

You have to report data on clinical quality measures which we'll discuss in another section of this quide.

#### Are You Excluded from Having to Do This?

There is no exclusion for this objective. Everyone has to report clinical quality measures.

# Implement clinical decision support

#### What the Measure Requires

Implement one clinical decision support rule.

#### **What That Means** for You

Certified EHRs have the ability to program clinical decision support that can trigger alerts or clinical information for providers when they encounter patients with certain diagnoses or treatments. You should implement one of these rules that makes sense for your medical practice.

### Are You Excluded from Having to Do This?

# Provide patients with an electronic copy of their health information

### What the Measure Requires

More than 50% of all patients who request an electronic copy of their health information are provided it within 3 business days.

#### **What That Means** for You

You must provide an electronic copy of a patient's records in a timely fashion for over half of all patients who ask for an electronic copy.

### Are You Excluded from Having to Do This?

If none of your patients requests an electronic copy of their health information, you can be excluded from meeting this objective.

# **Provide clinical summaries for patients** for each office visit

#### What the Measure Requires

Clinical summaries provided to patients for more than 50% of all office visits within 3 business days.

#### **What That Means** for You

For more than half of your office visits, patients receive a clinical summary within 3 days of the visit.

### Are You Excluded from Having to Do This?

If you do not conduct any office visits, you can be excluded from meeting this objective.

# Capability to exchange key clinical information

#### What the Measure Requires

Performed at least one test of certified FHR technology's capacity to electronically exchange key clinical information.

#### **What That Means** for You

You have to test your EHR's ability to electronically transfer information to another provider. You don't have to send actual patient information at this point, and a test is the only requirement to meet this objective. Even if the test fails, you have successfully met this objective!

### Are You Excluded from Having to Do This?

# Protect electronic health information

#### What the Measure Requires

Conduct or review a security risk analysis in accordance with the requirements under 45 CFR 164.308(a)(1) and implement security updates as necessary and correct identified security deficiencies as part of its risk management process.

#### **What That Means** for You

You have to meet the same HIPAA requirements for protecting patient information in your EHR as you do for paper records. To do this, you must conduct a security review of your system and correct any problems that could make patient information vulnerable.

### Are You Excluded from Having to Do This?

# Meaningful Use: 10 Menu Objectives

Now that we've seen all of the core objectives that you have to meet, let's look at the 10 menu objectives.

- You have to report on 5 of these 10 menu objectives
- At least one of the 5 you report must be a Public Health objective

Over the next 12 pages, we'll take a quick look at all of the menu objectives. Again, once you understand the program basics, we encourage you to explore our **Meaningful Use Specification Sheets** (https://www.cms.gov/EHRIncentivePrograms/Downloads/EP-MU-TOC.pdf), which give in-depth information on each of the objectives, including how to calculate numerators and denominators, definitions of important terms, and additional information about achieving the objectives.

# **Public Health Objectives**

When selecting your 5 menu objectives, at least one must come from the Public Health list, which consists of the following:

1. Submit electronic data to immunization registries

OR

2. Submit electronic syndromic surveillance data to public health agencies

Let's look at each of these objectives in turn.

# Submit electronic data to immunization registries

#### What the Measure Requires

Performed at least one test of certified EHR technology's capacity to submit electronic data to immunization registries and follow up submission if the test is successful.

#### **What That Means** for You

Your EHR comes equipped with the ability to electronically send immunization data. You have to test your EHR's ability to electronically transmit that information to a public health registry. Even if the test fails, you have successfully met this objective!

### Are You Excluded from Having to Do This?

You could be excluded from meeting this objective for either of these reasons:

- You don't administer. immunizations
- There's no immunization registry to which you can send information

# Submit electronic syndromic surveillance data to public health agencies

#### What the Measure Requires

Performed at least one test of certified FHR technology's capacity to provide electronic syndromic surveillance data to public health agencies and follow-up submission if the test is successful.

#### **What That Means** for You

Your EHR comes equipped with the ability to electronically send syndromic surveillance data (e.g., influenza population data). You have to test your EHR's ability to electronically transmit that information to a public health agency. Even if the test fails, you have successfully met this objective!

### Are You Excluded from **Having to Do This?**

You could be excluded from meeting this objective for either of these reasons:

- You don't collect any reportable syndromic data
- There's no immunization registry to which you can send information

# **Other Menu Objectives**

After you have selected a public health objective, you still have to choose 4 more menu objectives to report. You can select any 4 from the list below—or you could report on both public health objectives and choose 3 from the list below:

- 3. Drug formulary checks
- 4. Incorporate clinical lab-test results
- 5. Generate lists of patients by specific conditions
- 6. Send reminders to patients for preventive/follow-up care
- 7. Patient-specific education resources
- 8. Electronic access to health information for patients
- 9. Medication reconciliation
- **10.** Summary of care record for transitions of care

Let's look at each of these.

# **Drug formulary checks**

#### What the Measure Requires

EP has enabled this functionality and has access to at least one internal or external formulary for the entire EHR reporting period.

#### **What That Means** for You

Your certified EHR has the ability to check potential medication orders against a drug formulary. If you choose this objective, then you need to enable the formulary check for the entire reporting period.

#### Are You Excluded from Having to Do This?

There is no exclusion for this objective if you select it.

# Incorporate clinical lab-test results

#### What the Measure Requires

More than 40% of all clinical lab tests results ordered by the EP during the EHR reporting period whose results are either in a positive/negative or numerical format are incorporated in certified EHR technology as structured data.

#### **What That Means** for You

Results from over 40% of lab tests ordered during the reporting period are recorded in the EHR—as long as the tests yield a number or a positive/ negative response. Other test results do not count toward this objective.

### Are You Excluded from Having to Do This?

You can be excluded from meeting this objective if you did not order any lab tests during the reporting period or if none of the results from the tests you ordered came back as a number or as a positive/ negative response.

# Generate lists of patients by specific conditions

#### What the Measure Requires

Generate at least one report listing patients of the EP with a specific condition.

#### **What That Means** for You

You can decide what condition is clinically relevant or useful to your practice, then generate a report from your certified EHR of patients with that condition.

### Are You Excluded from Having to Do This?

There is no exclusion for this objective if you select it.

# Send reminders to patients for preventive/follow-up care

#### What the Measure Requires

More than 20% of all patients 65 years or older or 5 years old or younger were sent an appropriate reminder during the EHR reporting period.

#### **What That Means** for You

Over 20% of patients in these age ranges must be sent preventive or followup care reminders. The information in the reminder and how the reminder is sent (e.g., mail, email, telephone) is up to you.

### Are You Excluded from Having to Do This?

You can be excluded from meeting this objective if you have no patients 65 years or older or 5 years old or younger whose information is in your certified EHR.

# Patient-specific education resources

#### What the Measure Requires

More than 10% of all unique patients seen by the EP are provided patient-specific education resources.

#### **What That Means** for You

For over 10% of your patients, you use your certified EHR's ability to recommend educational resources to your patients. Your EHR is certified with the ability to make these recommendations based on patient-specific variables, such as chronic condition (e.g., diabetes).

### Are You Excluded from Having to Do This?

There is no exclusion for this objective if you select it.

# Electronic access to health information for patients

#### What the Measure Requires

At least 10% of all unique patients seen by the EP are provided timely (available to the patient within four business days of being updated in the certified EHR technology) electronic access to their health information subject to the FP's discretion to withhold certain information.

#### **What That Means** for You

You provide electronic access for at least 10% of your patients to their health information. An online portal or access to a personal health record are two examples of doing this. Note that you only have to provide access-not make sure the patient actually uses the information.

### Are You Excluded from Having to Do This?

You can be excluded from meeting this objective if you do not order or create any of the following information:

- Lab results
- Problem list
- Medication list
- Medication allergy list

# **Medication reconciliation**

#### What the Measure Requires

EP performs medication reconciliation for more than 50% of transitions of care in which the patient is transitioned into the care of the EP.

#### **What That Means** for You

For over half the patients who see you after receiving care from another provider, you should update medication information by comparing the patient's medical record to an external list of medications obtained from a patient, hospital, or other provider.

# Are You Excluded from Having to Do This?

You can be excluded from meeting this objective if you did not see any patients after they received care from another provider.

# Summary of care record for transitions of care

#### What the Measure Requires

FP who transitions or refers their patient to another setting of care or provider of care provides a summary of care record for more than 50% of transitions of care and referrals.

#### **What That Means** for You

You send either an electronic or paper summary of care document that is generated by your certified EHR for over half of the patients you refer to another provider or transfer to another setting for care (e.g., nursing home).

### Are You Excluded from Having to Do This?

You can be excluded from meeting this objective if you don't refer any patients or transfer any patients to another setting for care during the reporting period.

# What if none of the menu objectives are relevant?

It's rare, but it's possible that none of the menu objectives are applicable to your scope of practice. If that is the case for you and you qualify for all of the exclusions for each of the menu objectives, then you can select 5 menu objectives and claim the exclusion for each.

However, if you do not qualify for all of the exclusions to the menu objectives, you should go back and select menu objectives on which you can report.

# **Clinical Quality Measures**

Every eligible professional is required to report on clinical quality measures.

Clinical quality measures do not have thresholds that you have to meet—you simply have to report data on them.

You don't have to do any calculations for the clinical quality measures! Your certified EHR will produce a report with clinical quality measure data, and you must enter that data exactly as your certified EHR produced it.

# **Clinical Quality Measures**

You will have to report on:

- 3 core clinical quality measures AND
- 3 clinical quality measures that you select from an additional list

You select the 3 additional clinical quality measures based on their relevance to your scope of practice.

If you don't collect information on one or more of the 3 core clinical quality measures, you can choose one or more replacements from an alternate core list.

# **Core Clinical Quality Measures**

Here are the 3 core clinical quality measures that everyone must report on:

Clinical Quality Measure Title	NQF Measure Number & PQRI Implementation Number
Hypertension: Blood Pressure Measurement	NQF 0013
Preventive Care and Screening Measure Pair: a) Tobacco Use Assessment b) Tobacco Cessation Intervention	NQF 0028
Adult Weight Screening and Follow-up	NQF 0421 PQRI 128

You can find more information on these and other clinical quality measures on our www.cms.gov/EHRIncentivePrograms.

# **Alternate Core Clinical Quality Measures**

If the data produced by your EHR indicates a zero for the denominator of one or more of the core clinical quality measures, then you must choose one or more alternate core clinical quality measures from this list.

Clinical Quality Measure Title	NQF Measure Number & PQRI Implementation Number
Weight Assessment and Counseling for Children and Adolescents	NQF 0024
Preventive Care and Screening: Influenza Immunization for Patients 50 Years Old or Older	NQF 0041 PQRI 110
Childhood Immunization Status	NQF 0038

You can find more information on these and other clinical quality measures on our www.cms.gov/EHRIncentivePrograms.

Finally, you select 3 from this list of 38 additional clinical quality measures and report on those:

### **Additional Clinical Quality Measures**

- 1. Diabetes: Hemoglobin A1c Poor Control
- 2. Diabetes: Low Density Lipoprotein (LDL) Management and Control
- 3. Diabetes: Blood Pressure Management
- 4. Heart Failure (HF): Angiotensin-Converting Enzyme (ACE) Inhibitor or Angiotensin Receptor Blocker (ARB) Therapy for Left Ventricular Systolic Dysfunction (LVSD)
- 5. Coronary Artery Disease (CAD): Beta-Blocker Therapy for CAD Patients with Prior Myocardial Infarction (MI)
- 6. Pneumonia Vaccination Status for Older Adults
- 7. Breast Cancer Screening
- 8. Colorectal Cancer Screening
- 9. Coronary Artery Disease (CAD): Oral Antiplatelet Therapy Prescribed for Patients with CAD
- 10. Heart Failure (HF): Beta-Blocker Therapy for Left Ventricular Systolic Dysfunction (LVSD)

### Additional Clinical Quality Measures continued

- 11. Anti-depressant medication management: (a) Effective Acute Phase Treatment,(b)Effective Continuation Phase Treatment
- 12. Primary Open Angle Glaucoma (POAG): Optic Nerve Evaluation
- 13. Diabetic Retinopathy: Documentation of Presence or Absence of Macular Edema and Level of Severity of Retinopathy
- 14. Diabetic Retinopathy: Communication with the Physician Managing Ongoing Diabetes Care
- 15. Asthma Pharmacologic Therapy
- 16. Asthma Assessment
- 17. Appropriate Testing for Children with Pharyngitis
- 18. Oncology Breast Cancer: Hormonal Therapy for Stage IC-IIIC Estrogen Receptor/Progesterone Receptor (ER/PR) Positive Breast Cancer
- 19. Oncology Colon Cancer: Chemotherapy for Stage III Colon Cancer Patients
- 20. Prostate Cancer: Avoidance of Overuse of Bone Scan for Staging Low Risk Prostate Cancer Patients

### Additional Clinical Quality Measures continued

- 21. Smoking and Tobacco Use Cessation, Medical assistance: a) Advising Smokers and Tobacco Users to Quit, b) Discussing Smoking and Tobacco Use Cessation Medications, c) Discussing Smoking and Tobacco Use Cessation Strategies
- 22. Diabetes: Eye Exam
- 23. Diabetes: Urine Screening
- 24. Diabetes: Foot Exam
- 25. Coronary Artery Disease (CAD): Drug Therapy for Lowering LDL-Cholesterol
- 26. Heart Failure (HF): Warfarin Therapy Patients with Atrial Fibrillation
- 27. Ischemic Vascular Disease (IVD): Blood Pressure Management
- 28. Ischemic Vascular Disease (IVD): Use of Aspirin or Another Antithrombotic
- 29. Initiation and Engagement of Alcohol and Other Drug Dependence Treatment: a) Initiation, b) Engagement
- 30. Prenatal Care: Screening for Human Immunodeficiency Virus (HIV)

Additional Clinical Quality Measures continued	
31. Prenatal Care: Anti-D Immune Globulin	
32. Controlling High Blood Pressure	
33. Cervical Cancer Screening	
34. Chlamydia Screening for Women	
35. Use of Appropriate Medications for Asthma	
36. Low Back Pain: Use of Imaging Studies	
37. Ischemic Vascular Disease (IVD): Complete Lipid Panel and LDL Control	
38. Diabetes: Hemoglobin A1c Control (<8.0%)	

### Things to remember about **Clinical Quality Measures**

Your certified FHR does all the work—it. calculates the measures and gives you the numbers you report to CMS.

If your EHR reports zeros on one of the core clinical quality measures, replace it with one from the alternate core list.

Choose 3 measures from the additional list that are relevant to your scope of practice.

There are no minimum values that you must achieve for clinical quality measures. You only have to report on them, not achieve a benchmark.

### **CHAPTER 4: ATTESTATION: HOW YOU REPORT TO CMS** What is attestation?

Attestation is a legal statement that you have met the thresholds and all of the requirements of the Medicare EHR Incentive Program. The process of attestation happens through an internet-based CMS system that allows you to enter information on all of the following:



- 15 core objectives
- 5 out of 10 menu objectives
- 3 core (or 3 alternate core) clinical quality measures
- 3 out of 38 additional clinical quality measures

#### Where do you go to attest?

You will attest through the same system where you initially registered. Click here, https://ehrincentives.cms.gov, to go to the CMS EHR Registration and Attestation system now.

During the attestation process, you will enter data and answer yes/no questions




on the core objectives, menu objectives, and clinical quality measures. Above is an example of how the core objective for Drug-Drug and Drug-Allergy Checks appears in the attestation system.

#### How do you attest?

Just as with registration, there is also an attestation guide to help you through the process.

Click the image on the right, or go to https://www.cms.gov/ EHRIncentivePrograms/Downloads/EP Attestation User Guide. pdf, to download an Attestation User Guide that will give you step-by-step directions on how to enter information and attest online.

The Attestation User Guide also contains instructions for how a provider can let a 3rd party register on his or her behalf.



#### How do you attest?

There is also a video tutorial to help you successfully attest. Click the image on the right to view this video,


http://youtu.be/sKngNjd8luc.



#### Want to practice?

Our Meaningful Use Attestation Calculator allows you to see the language used during attestation and to enter your core and menu objective information to see if you have met all of the requirements for the Medicare EHR Incentive Program.

Click the image on the right to try it now, or go to http://www.cms.gov/apps/ehr.



#### **After You Attest**

As soon as you submit your attestation, you will find out immediately whether or not you have successfully achieved the core and menu objectives of the program.

If you are not successful, you can edit any information that was entered incorrectly and resubmit your attestation. Or you can resubmit for a different 90-day reporting period with new information.

If you are successful, CMS will perform a number of internal checks to be sure you are eligible for payment. You should then receive your EHR incentive payment in approximately 4-8 weeks following attestation.

## **CHAPTER 5: RESOURCES Resources Library**

ТОРІС	TITLE	DESCRIPTION
Overview	EHR Incentive Program Timeline	Key dates of the Medicare and Medicaid EHR Incentive Programs
	EHR Incentive Program  Comparison Chart	Notable differences between the Medicare and Medicaid EHR Incentive Programs
	Medicare EHR Incentive Payments for EPs Tip Sheet	Provides eligible professionals with an overview of the Medicare EHR Incentive Programs, including information about payments
Other CMS Programs	Physician Quality Reporting System (PQRS) Homepage	CMS webpage that provides information on the PQRS and how to participate in it
	Medicare Improvements for Patients and Providers Act (MIPPA) e-Prescribing Incentive Program Homepage	CMS webpage that provides information on the MIPPA e-prescribing incentive program and how to participate in it
	Medicare EHR Incentive Program, PQRS, and E-Prescribing Comparison Tip Sheet	A PDF document that identifies opportunities for certain Medicare providers to receive incentive payments for participating in important Medicare initiatives
Certified EHR Technology	CHPL Certified EHR List	Webpage maintained by ONC that provides a comprehensive listing of complete EHRs and EHR modules
Eligibility	Eligibility Widget	Helps eligible professionals determine their eligibility for the Medicare and Medicaid EHR Incentive Programs
	Eligibility Flowchart	Demonstrates the functionality of the online module for eligible professionals registering for the Medicare program

## **Resources Library**

TOPIC	TITLE	DESCRIPTION
Registration	Medicare EHR Incentive Program EP Registration Users Guide	Video guidance to help eligible professionals through the registration process
	Medicare EP PECOS Notification	Helps eligible professionals participating in the Medicare program obtain a PECOS account, which is necessary to register and receive an EHR Incentive Program payment
Meaningful Use	Stage 1 EHR Meaningful Use Specification Sheet for EPs	Each sheet provides details about a specific meaningful use measure that needs to be met by eligible professionals
	Meaningful Use Stage 1 Summary	Helps eligible professionals and hospitals better understand the purpose and importance of meeting meaningful use
	Meaningful Use Stage 1 Overview	Similar to the Meaningful Use Stage 1 Requirements Summary, but provides an overview of the goals of meaningful use for U.S. health care
	Clinical Quality Measures 101	Provides an overview of the purpose and importance of CQMs, as well as gives an example to help providers better understand how to complete the measures
	Guide for Reading the EHR Incentive Program EP CQM Measures	Provides guidance for understanding and using the CQMs for eligible professionals
	EP CQM Measure Specifications	A zip file of each CQM measure specification and detail
	EP CQM Supplemental Measure Specifications	A zip file of each supplemental CQM measure specification and detail

## **Resources Library**

TOPIC	TITLE	DESCRIPTION
Attestation	Medicare EHR Incentive Program EP Attestation User Guide	Demonstrates the functionality of the online attestation module for eligible professionals
	Meaningful Use Attestation Calculator (version 1)	Allows eligible professionals and hospitals to test whether or not they will successfully demonstrate meaningful use for the EHR Incentive Programs prior to attestation
	Attestation Worksheet for Eligible Professionals	Allows eligible professionals to enter their meaningful use measure values, so they have a quick reference tool to use while attesting
FAQs	EHR Incentive Program FAQs	This interactive document provides all of the FAQs, sorted by topic, to help you more easily review information about various aspects of the EHR Incentive Programs

# **Glossary of Terms**

TERM	EXPLANATION
Attestation	In order for EPs to receive an EHR incentive payment, they must attest (legally state) through the secure Medicare website or their state's secure Medicaid website, depending on the program they are participating in, that they've demonstrated "meaningful use" with certified EHR technology.
Certified Electronic Health Record (EHR)	The Medicare and Medicaid EHR Incentive Programs require the use of certified EHR technology. Standards, implementation specifications, and certification criteria for EHR technology have been adopted by the Secretary of the Department of Health and Human Services. EHR technology must be tested and certified by an Office of the National Coordinator (ONC) Authorized Testing and Certification Body (ATCB) in order for a provider to qualify for EHR incentive payments.
Eligible Professional (EP)	Eligible professionals under the Medicaid EHR Incentive Program include the health care providers below when they also meet the Incentive Program eligibility criteria.  • Physicians (primarily doctors of medicine and doctors of osteopathy)  • Nurse practitioner  • Certified nurse-midwife  • Dentist  • Physician assistant who furnishes services in a Federally Qualified Health Center or Rural Health Clinic that is led by a physician assistant.
Exclusion	CMS allows providers to report that specific meaningful use measures do not apply to them because they have no patients, or no or insufficient number of actions that would allow calculation of the meaningful use measure. For example, a physician who has no patients age 65 or older or age 5 or younger would not have to meet the requirement to send an appropriate reminder to 20 percent or more of all patients in those age groups during the EHR reporting period.

# **Glossary of Terms**

TERM	EXPLANATION
Meaningful Use	The requirements for EHR use and reporting to qualify for the incentive payment within the Medicare EHR Incentive Program. Meaningful use will be the standard by which providers will use EHR technology and build enhancements for future reporting and quality measures to improve patient outcomes.
Provider Enrollment, Chain, and Ownership System (PECOS)	PECOS supports the Medicare provider and supplier enrollment process by capturing provider/supplier information from the CMS-855 family of forms. The system manages, tracks, and validates enrollment data collected in both paper form and electronically via the Internet. All EPs must be enrolled in PECOS in order to register to receive incentive payments in the Medicare EHR Incentive Program.
Place of Service (POS)	POS codes are two-digit codes placed on health care professional claims to indicate the setting in which a service was provided. CMS maintain POS codes used throughout the health care industry.
Reporting Period	The reporting period is the period in which an EP must demonstrate meaningful use guidelines for the EHR Incentive Programs. In the first year of the Medicare EHR Incentive Program, EPs have a reporting period of any continuous 90-day period within the calendar year.
Third-Party Reporting	For the EHR Incentive Programs, CMS implemented functionality that allows an EP to designate a third party to register and attest on his or her behalf. To do so, users working on behalf of an EP must have an Identity and Access Management System (I&A) web user account (User ID/Password), and be associated to the EP's NPI. Those working on behalf of an EP(s) that do not have an I&A web user account can visit I&A Security Check to create one.



